

Class : III

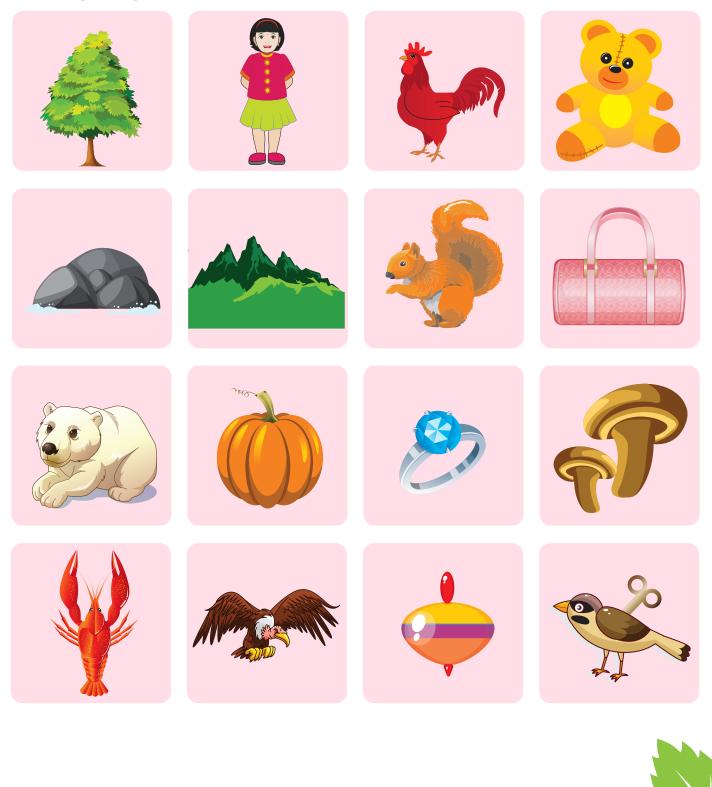
Subject : SCIENCE

# LIVING AND NON LIVING THINGS

#### **<u>1. WORKSHEET:</u>**

NIX

A. Look at the picture carefully. Circle the living things and cross the non living things.





#### **B.** Complete the blanks using the picture clues.

rocks	plants	sunlight	water	
1 and animals are living things.				
2 and		are non-living things.		
Plants need air, wat	er and	to live.	_to live.	

C. All living things are born, grow, eat, reproduce and die. Draw lines to match the words with the correct picture.






## **B. CAMBRIDGE ACTIVITY:**

Am I living?

Tick the boxes given next to the pictures to find out if it is living or not.







## Circle the odd one out.






## **<u>C. ONLINE ACTIVITY:</u>**

Look at the picture and write two differences between living and non living things using the link.

https://keydifferences.com/difference-between-living-and-non-living-things.html



#### **D. LAB ACTIVITY:**

Collect the pictures related to the living and non living things and paste in the chart.

